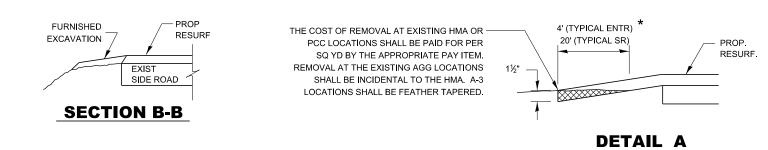
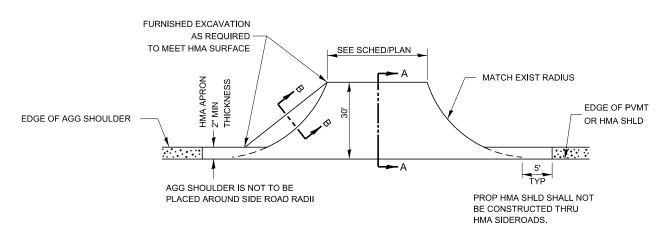


SECTION A-A DETAILS AT ENTRANCES & SIDE ROADS

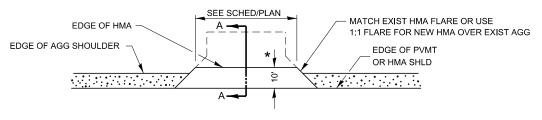




PLAN AT SIDE ROADS

DESIGNER NOTES:

- 1. THIS IS FOR USE ON BASIC RURAL RS AND W&RS PROJECTS.
- 2. FURNISHED EXCAVATION SHALL BE INCLUDED AS A PAY ITEM.
- 3. ALL ENTRANCE AND SIDEROAD WIDTHS, EXISTING MATERIAL TYPE, AND QUANTITIES MUST BE SHOWN IN THE SCHEDULE OR ON THE PLAN VIEW SHEETS.



PLAN AT PRIVATE & COMMERCIAL ENTRANCES

(DO NOT RESURFACE FIELD ENTRANCES)

* PROPOSED HMA RESURFACING AT PUBLIC EDUCATIONAL FACILITY ENTRANCES SHALL BE EXTENDED TO THE RIGHT-OF-WAY LIMITS.