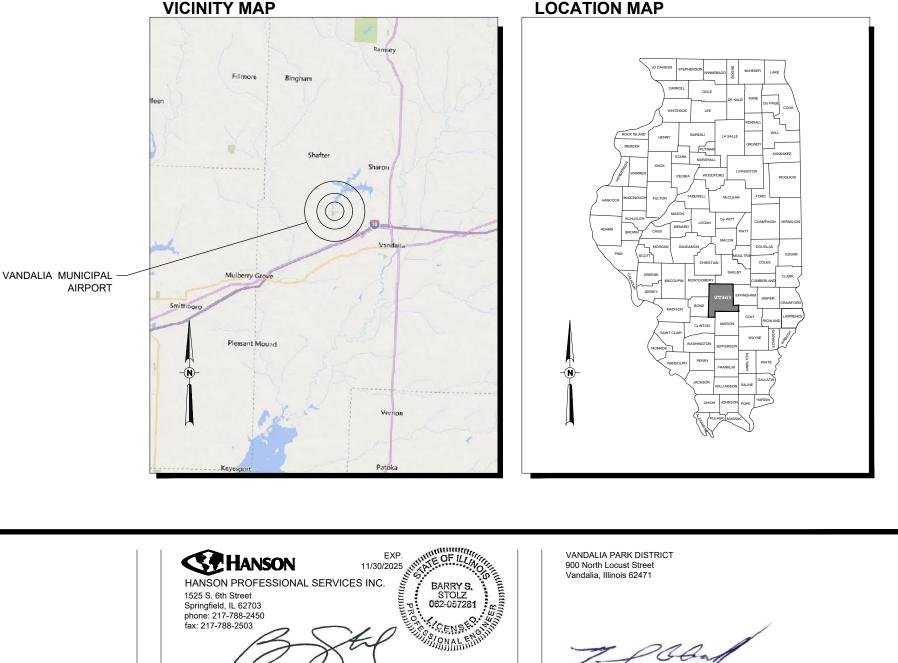
CONSTRUCTION PLANS - FOR BID, ISSUED JANUARY 10, 2025

AIRFIELD PAVEMENT MAINTENANCE

VANDALIA PARK DISTRICT VANDALIA MUNICIPAL AIRPORT (VLA) VANDALIA, FAYETTE COUNTY, ILLINOIS

IL. PROJECT NO.: VLA-4967 **SBG PROJECT NO. 3-17-SBGP-TBD**



11/30/202

SCOPE OF WORK:

THIS PROJECT SHALL CONSIST OF AIRFIELD PAVEMENT MAINTENANCE AND PAVEMENT MARKINGS FOR RUNWAY 18/36, TAXIWAYS, AND APRON PAVEMENT. THIS PROJECT INCLUDES CRACK SEALING, MINOR PATCHING, ASPHALT SURFACE TREATMENT, PAVEMENT MARKING, AND ASSOCIATED ITEMS.

NOTICE TO CONTRACTORS AND BIDDERS

THESE CONSTRUCTION PLANS RELY UPON THE SPECIAL PROVISIONS AND THE SPECIFICATIONS TO PROVIDE FOR A COMPLETE DESCRIPTION OF THE WORK AND CONSTRUCTION REQUIREMENTS. THE PLANS SHALL ONLY BE USED IN COMBINATION WITH ALL CONTRACT DOCUMENTS

eet/(
:\22jobs\2240108D\CAD\Airport\Sheet\G				
D\Airp				
8U/CA				
2A010				
Z\sqo				
No.	Issue/Description	Sheets Changed	Date	By

Barry Stolz, P.E Proiect Engine

VA024 TOTAL SHEETS = 15

LOCATION MAP

Michael R. Radliff Vandalia Park Distric 01/10/2025 Date

	SUMMARY OF QUANTITIES - BASE BID						
ITEM NO.	DESCRIPTION	UNIT	TOTAL QUANTITY	AS-BUILT QUANTITY			
AR150520	MOBILIZATION	L SUM	1				
AR150530	TRAFFIC MAINTENANCE	L SUM	1				
AR201661	CLEAN & SEAL BITUMINOUS CRACKS	FOOT	32,500				
AR620520	PAVEMENT MARKING-WATERBORNE	SQ FT	36,503				
AR620525	PAVEMENT MARKING-BLACK BORDER	SQ FT	8,795				
AR620900	PAVEMENT MARKING REMOVAL	SQ FT	3,230				
AR625511	SEAL COAT	SQ YD	19,830				

SUMMARY OF QUANTITIES - ADDITIVE ALTERNATE BID						
ITEM NO.	DESCRIPTION	UNIT	TOTAL QUANTITY	AS-BUILT QUANTITY		
AS401915	REM & REP BIT PAVEMENT-TYPE A	SQ YD	200			

INDEX TO SHEETS					
SHEET NUMBER	SHEET TITLE				
1	COVER SHEET				
2	SUMMARY OF QUANTITIES AND INDEX TO SHEETS				
3	SCOPE OF WORK				
4	CONSTRUCTION SAFETY PLAN - PHASE 1				
5	CONSTRUCTION SAFETY PLAN - PHASE 2				
6	CONSTRUCTION SAFETY PLAN - PHASE 3				
7	CONSTRUCTION SAFETY DETAILS AND NOTES - SI				
8	CONSTRUCTION SAFETY DETAILS AND NOTES - SI				
9	PROPOSED CONSTRUCTION PLAN - SHEET 1				
10	PROPOSED CONSTRUCTION PLAN - SHEET 2				
11	PROPOSED CONSTRUCTION PLAN - SHEET 3				
12	PROPOSED MARKING PLAN - SHEET 1				
13	PROPOSED MARKING PLAN - SHEET 2				
14	PROPOSED MARKING PLAN - SHEET 3				
15	PROPOSED MARKING DETAILS				

GENERAL NOTES:

QUANTITIES

PAYMENT WILL BE MADE UNDER THE ITEM NUMBERS, DESCRIPTIONS, AND UNITS NOTED IN THE ABOVE TABLE IN ACCORDANCE WITH THE BASIS OF PAYMENT FOR EACH RESPECTIVE WORK ITEM COMPLETED AND ACCEPTED BY THE ENGINEER.

CERTIFIED PAYROLLS

THE RESIDENT ENGINEER/TECHNICIAN CANNOT FORWARD CONSTRUCTION REPORTS TO THE ILLINOIS DIVISION OF AERONAUTICS FOR PROCESSING UNTIL ALL CERTIFIED PAYROLLS FOR THE PERIOD HAVE BEEN RECEIVED.

MATERIAL CERTIFICATIONS

MATERIALS TO BE INCORPORATED INTO THE PROJECT CANNOT BE USED WITHOUT PRIOR APPROVAL. ALL MATERIALS TO BE USED IN THE PROJECT MUST BE SUBMITTED TO THE RESIDENT ENGINEER/TECHNICIAN FOR APPROVAL. USE OF MATERIALS WITHOUT PRIOR APPROVAL AND ULTIMATELY DETERMINED TO BE UNACCEPTABLE BY THE ILLINOIS DIVISION OF AERONAUTICS ARE SUBJECT TO REMOVAL AND/OR NON-PAYMENT.

<u>NPDES PERMIT</u> THIS PROJECT WILL NOT DISTURB MORE THAN 1 ACRE. THEREFORE, A NPDES PERMIT IS NOT REQUIRED.

3
HEET 1
HEET 2




Engineering | Planning | Allied Ser

Hanson Professional Services Inc. 1525 S. 6th Street Springfield, IL 62703 phone: 217-788-2450 fax: 217-788-2503

Offices Nationwide www.hanson-inc.com

Illinois Licensed Professional Service Corporation #184-001084

Vandalia Park District 900 North Locust Street Vandalia, Illinois 62471




AIRFIELD PAVEMENT MAINTENANCE

IDA No: VLA-4967 SBG No. 3-17-SBGP-TBD

NO.	DATE	DES	CRIPT	ION
NO.	DATE	DES	DWN	REV
ISSUE:	JANUA	RY 10,	2025	
PROJEC	CT NO: 2	2A010	8D	
CAD FIL	E: G-002-F	LP.DWG		
DESIGN BY: JRH 10/24/2024				
DRAWN BY: AJC 11/14/2024				
REVIEW	ED BY:	BSS	12/06/2	2024

SHEET TITLE

SUMMARY OF QUANTITIES AND INDEX TO SHEETS



WORK

CR 1700 N & TANDEM AVE. VANDALIA, ILLINOIS 62471

Simply Call 81





Hanson Professional Services Inc 1525 S. 6th Street Springfield, IL 62703 phone: 217-788-2450 fax: 217-788-2503

Offices Nationwide www.hanson-inc.com

Illinois Licensed Professional Service Corporation #184-001084

Vandalia Park District 900 North Locust Street Vandalia, Illinois 62471



AIRFIELD PAVEMENT MAINTENANCE

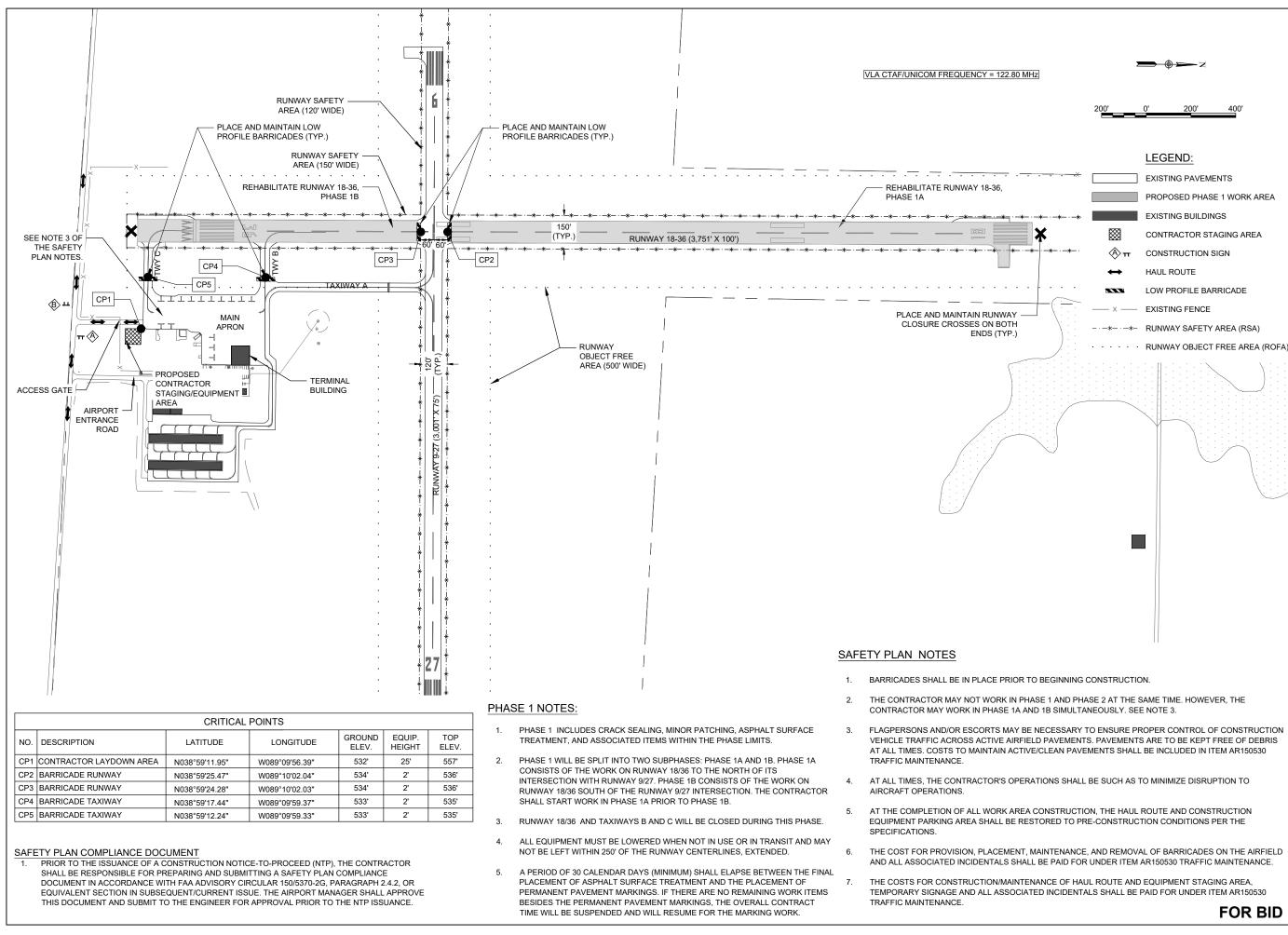
IDA No: VLA-4967 SBG No. 3-17-SBGP-TBD

NO.	DATE	DES	CRIPT	ION
NO.	DATE	DES	DWN	REV
ISSUE: JANUARY 10, 2025				
PROJECT NO: 22A0108D				

CAD FILE: G-003-SOW.DWG DESIGN BY: JRH 10/24/2024 DRAWN BY: AJC 10/24/2024 REVIEWED BY: BSS 12/06/2024

SHEET TITLE

SCOPE OF WORK





Hanson Professional Services Inc. 1525 S. 6th Street Springfield, IL 62703 phone: 217-788-2450 fax: 217-788-2503

Offices Nationwide www.hanson-inc.com

Illinois Licensed Professional Service Corporation #184-001084

Vandalia Park District 900 North Locust Street Vandalia, Illinois 62471



AIRFIELD PAVEMENT MAINTENANCE

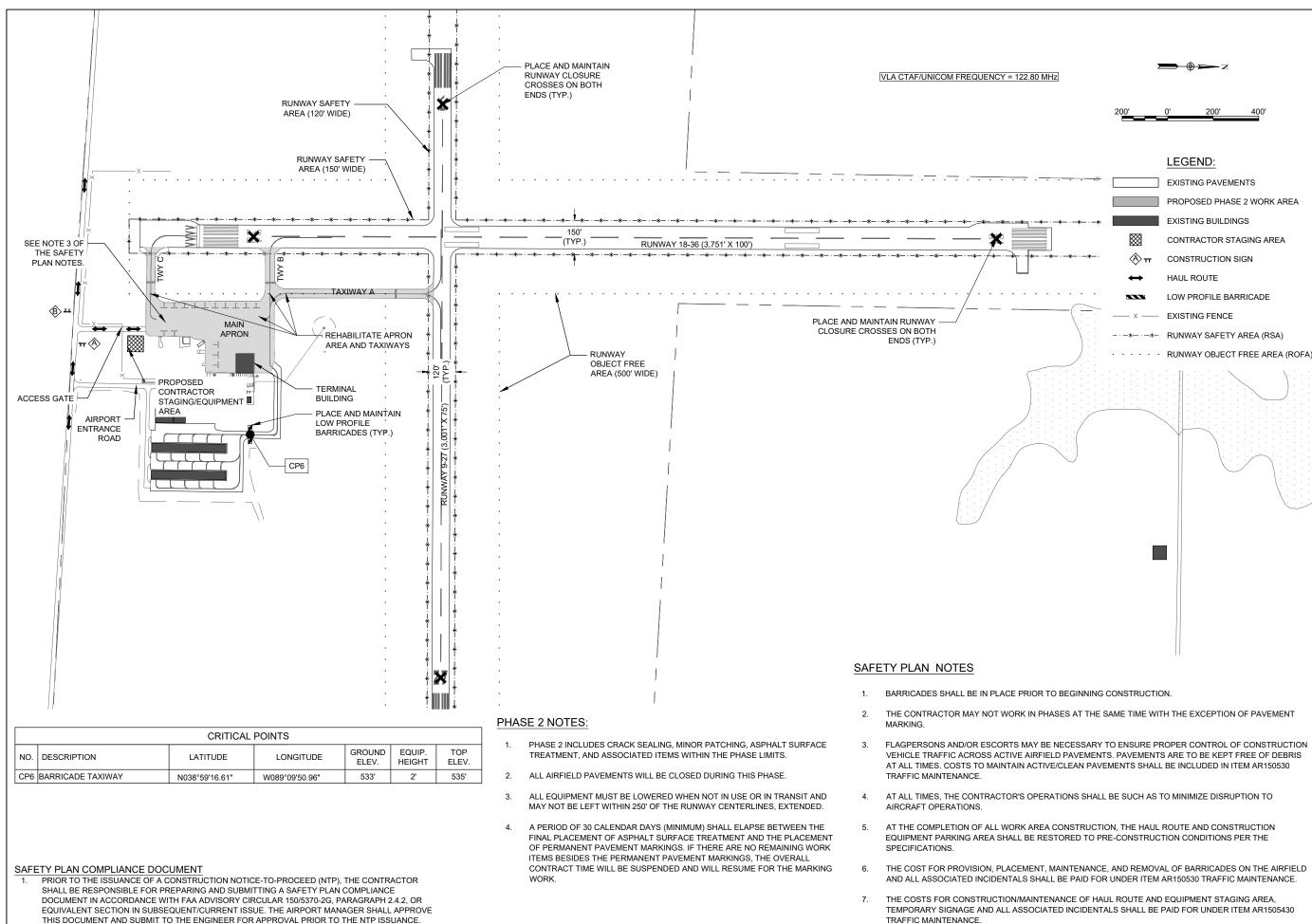
IDA No: VLA-4967 SBG No. 3-17-SBGP-TBD

NO.	DATE	DES	CRIPT	ION
NO.	DATE	DES	DWN	REV
ISSUE:	JANUAF	RY 10,	2025	
PROJEC	CT NO: 2	2A010	8D	
CAD FILE: G-004-SFY.DWG				
DESIGN	DESIGN BY: JRH 10/28/2024			
DRAWN	BY: AJC	11/0	8/2024	<u> </u>

REVIEWED BY: BSS 12/06/2024

SHEET TITLE

CONSTRUCTION SAFETY PLAN -PHASE 1







Hanson Professional Services Inc. 1525 S. 6th Street Springfield, IL 62703 phone: 217-788-2450 fax: 217-788-2503

Offices Nationwide www.hanson-inc.com

Illinois Licensed Professional Service Corporation #184-001084

Vandalia Park District 900 North Locust Street Vandalia, Illinois 62471



AIRFIELD PAVEMENT MAINTENANCE

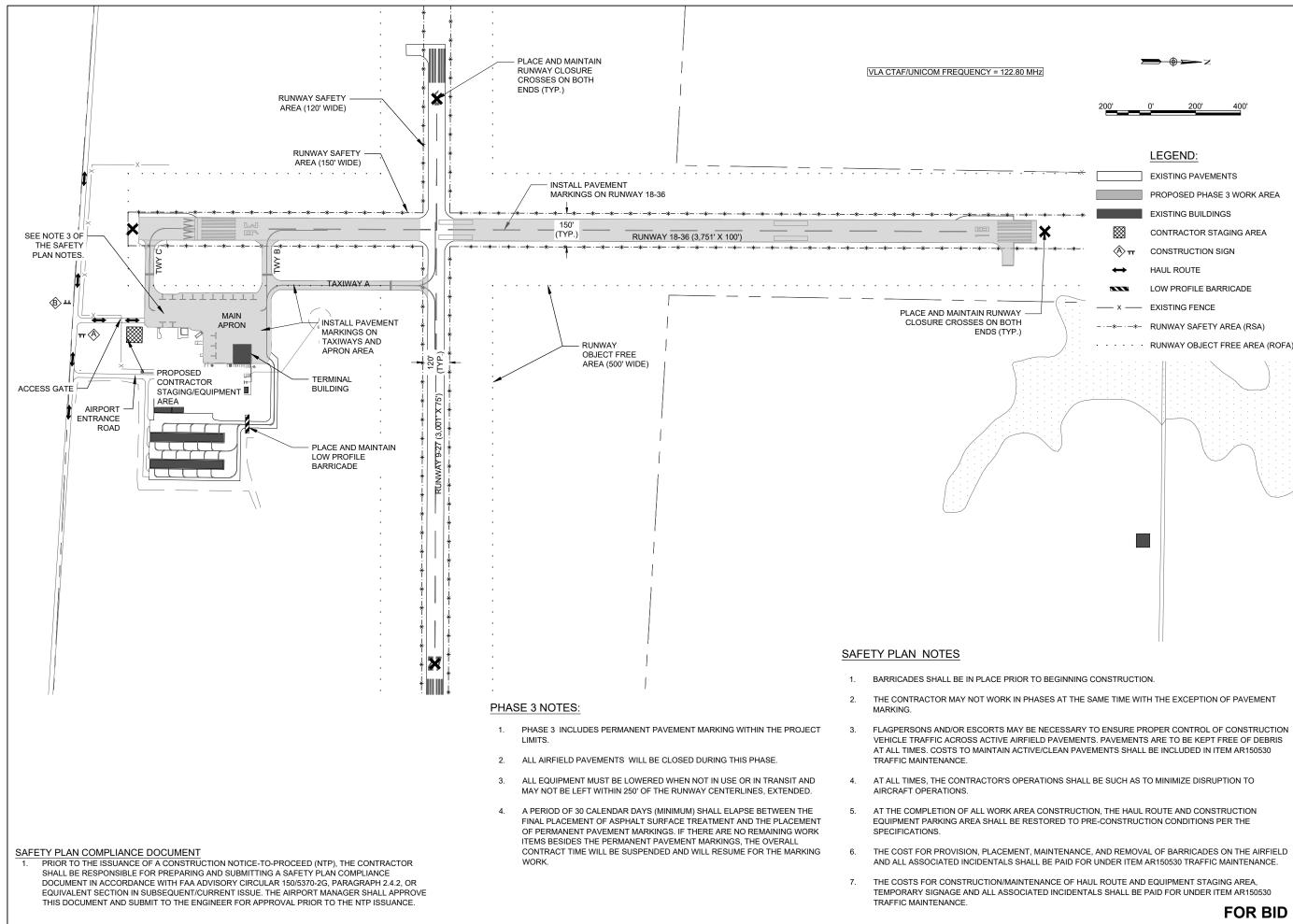
IDA No: VLA-4967 SBG No. 3-17-SBGP-TBD

NO.	DATE	DES	CRIPT	ION	
NO.	DATE	DES	DWN	REV	
ISSUE:	ISSUE: JANUARY 10, 2025				
PROJECT NO: 22A0108D					
CAD FILE: G-004-SFY.DWG					
DESIGN BY: JRH 10/28/2024					

DRAWN BY: AJC 11/08/2024 REVIEWED BY: BSS 12/06/2024

SHEET TITLE

CONSTRUCTION SAFETY PLAN -PHASE 2






Hanson Professional Services Inc. 1525 S. 6th Street Springfield, IL 62703 phone: 217-788-2450 fax: 217-788-2503

Offices Nationwide www.hanson-inc.com

Illinois Licensed Professional Service Corporation #184-001084

Vandalia Park District 900 North Locust Street Vandalia, Illinois 62471



AIRFIELD PAVEMENT MAINTENANCE


IDA No: VLA-4967 SBG No. 3-17-SBGP-TBD

NO.	DATE	DES	CRIPT	ION
NO.	DATE	DES	DWN	REV
ISSUE:	JANUAF	RY 10,	2025	
PROJECT NO: 22A0108D				
CAD FILE: G-004-SFY.DWG				
DESIGN	BY: JR	H 10/2	28/202	4

DRAWN BY: AJC 11/08/2024 REVIEWED BY: BSS 12/06/2024

SHEET TITLE

CONSTRUCTION SAFETY PLAN -PHASE 3



LOW-PROFILE BARRICADE DETAIL NOT TO SCALE

DETAIL ABOVE REPRESENTS ONE OPTION FOR LOW-PROFILE BARRICADES. OTHER OPTIONS MAY BE UTILIZED AS LONG AS THEY MEET THE REQUIREMENTS OF THE PROJECT, INCLUDING **BARRICADE NOTE 1**

CLOSURE CROSS NOTES

- 1. RUNWAY CLOSURE CROSS MARKINGS SHALL BE LIGHTED DURING DARKNESS AND PERIODS OF REDUCED VISIBILITY. THE LIGHTED MARKERS SHALL BE PLACED OVER THE RUNWAY NUMERALS OR IMMEDIATELY OFF THE END OF THE RUNWAY ON THE EXTENDED CENTERLINE, AS DIRECTED BY THE RESIDENT ENGINEER/TECHNICIAN.
- 2. THE CONTRACTOR SHALL PROVIDE THE RUNWAY CLOSURE CROSSES BY ONE OF TWO OPTIONS

OPTION 1: TEMPORARY CLOSURE CROSS MARKINGS SHALL BE CONSTRUCTED OF PLYWOOD, SNOW FENCE OR APPROVED FABRIC AND SHALL BE SECURED TO PAVEMENT BY SANDBAGS OR OTHER APPROVED METHOD

OPTION 2: THE CONTRACTOR SHALL PROVIDE TWO (2) L-893 LIGHTED RUNWAY CLOSURE MARKERS, MEETING THE REQUIREMENTS IN FAA ADVISORY CIRCULAR 150/5345-55 AND SHALL BE IN PLACE AND OPERATING WHENEVER THE RUNWAY IS CLOSED AND REMOVED WHEN THE RUNWAY IS RE-OPENED.

- 3. TAXIWAY CLOSURE CROSSES SHALL MEET OPTION 1 IN THE ABOVE NOTE.
- 4. THE CONTRACTOR SHALL MAKE FREQUENT INSPECTION OF THE LIGHTED CROSSES AND MAKE PROMPT REPAIRS AS NECESSARY
- 5. THE CONTRACTOR SHALL BE ON-CALL FOR 24-HOUR EMERGENCY MAINTENANCE WHEN LIGHTED CROSSES ARE BEING USED.
- 6. LIGHTED MARKERS SHALL BE SECURED FROM WIND EFFECTS BY THE CONTRACTOR AS RECOMMENDED BY THE MANUFACTUREF
- 7 COST FOR PROVIDING PLACING OPERATING MAINTAINING RELOCATING AND REMOVING CLOSURE CROSSES SHALL BE INCLUDED IN THE COST OF MOBILIZATION

BARRICADE NOTES

- CLOSED AIRFIELD PHASING AREAS, OPEN TRENCHES, AND STOCKPILED MATERIALS AT THE CONSTRUCTION SITE SHALL BE PROMINENTLY MARKED WITH LIGHTED BARRICADES WITH STEADY BURNING OR FLASHING RED LIGHTS AS SPECIFIED IN 150/5370-2, "OPERATIONAL SAFETY ON AIRPORT DURING CONSTRUCTION, LATEST EDITION, LIGHTED BARRICADES MUST BE NO TALLER THAN 18" (EXCLUSIVE OF SUPPLEMENTARY LIGHTS AND FLAGS) ON THE TAXIWAYS AND COMPLY WITH ADVISORY CIRCULAR 150/5370-2, LATEST EDITION. CONTRACTOR SHALL NIGHT CHECK BARRICADES DAILY FOR PROPER OPERATION.
- BARRICADES SHALL BE SPACED END TO END THE WIDTH OF THE PAVEMENT IN 4' 2. INCREMENTS. BARRICADES ARE TO BE SET BACK 66' FROM THE ACTIVE TAXIWAY CENTERLINE OR AS SHOWN ON THE PLANS
- CONSTRUCTION RED WARNING LIGHT. THESE ARE PORTABLE LENS DIRECTED 3 ENCLOSED LIGHTS. THE COLOR OF THE LIGHT EMITTED SHALL BE RED. THEY MAY BE USED IN EITHER A STEADY BURN (TYPE C) OR LOW INTENSITY FLASHING MODE (TYPE A) UNLESS NOTED OTHERWISE
- 4. THE LIGHTING SHALL BE MAINTAINED IN OPERATION DURING THE HOURS OF DARKNESS BETWEEN 1/2 HOUR BEFORE SUNSET AND 1/2 HOUR AFTER SUNRISE AND WHEN CONDITIONS EXIST WHICH TEND TO OBSCURE VISION
- BARRICADES SHALL BE SECURED TO THE GROUND BY APPROVED METHODS TO 5. PREVENT MOVEMENT BY PROP WASH, JET BLAST OR OTHER WIND CURRENTS.
- THE ONLY COLOR COMBINATION ON BARRICADES IS ORANGE AND WHITE. THE ORANGE STRIPES SHALL BE ENCAPSULATED LENS REFLECTIVE SHEETING. THE WHITE STRIPES SHALL BE FITHER ENCAPSULATED OR ENCLOSED LENS REFLECTIVE SHEETING AND MUST BE IN ACCEPTABLE CONDITION
- COST FOR PROVIDING, PLACING, MAINTAINING, AND REMOVING BARRICADES SHALL BE INCLUDED IN THE COST OF THE TRAFFIC MAINTENANCE.

SAFETY NOTES

- 1. FOLLOWING ARE THE CONSTRUCTION SAFETY PROCEDURES THAT THE CONTRACTOR SHALL FOLLOW THROUGHOUT THIS PROJECT
- SAFETY ON AIRPORTS DURING CONSTRUCTION", APPLY TO THIS CONTRACT, EXCEPT AS MODIFIED BY THIS SAFETY PLAN, OR AS MODIFIED BY THE OWNER THROUGH THE RESIDENT ENGINEER/TECHNICIAN AT THE PRECONSTRUCTION CONFERENCE, OR DURING THE COURSE OF THE CONTRACT
- BY REMAINING WITHIN THE PRESCRIBED STAGING, CONSTRUCTION, AND PHASING AREAS PRESENTED ON THE CONSTRUCTION SAFETY AND PHASING PLAN SHEETS.
- AIRPORT MANAGER RESERVES THE RIGHT TO SUSPEND OPERATIONS IN ORDER TO MAINTAIN SAFETY AT THE AIRPORT.
- AREA SHOWN ON THE PLAN VIEW. EXCEPT AS OTHERWISE PROVIDED FOR AT THE PRECONSTRUCTION CONFERENCE
- CHECKERBOARD FLAG PROPERLY LOCATED OR A ROTATING BEACON (STROBE) AS SPECIFIED IN AC 150/5210-5, "PAINTING, MARKING, AND LIGHTING OF VEHICLES USED ON AN AIRPORT" LATEST EDITION.
- OTHER ACTIVE AIRPORT OPERATIONS AREA, OR PENETRATE A PART 77 IMAGINARY SURFACE (PROVIDED BY THE RESIDENT ENGINEER/TECHNICIAN) EXTENDING OUT AND UPWARDS FROM ALL SIDES OF AN ACTIVE RUNWAY
- PROMINENTLY MARKED WITH LIGHTED BARRICADES WITH STEADY BURNING OR FLASHING RED LIGHTS AS SPECIFIED IN 150/5370-2 "OPERATIONAL SAFETY ON AIRPORT DURING CONSTRUCTION LATEST EDITION LIGHTED BARRICADES MUST BE NO TALLER THAN 18" (EXCLUSIVE OF SUPPLEMENTARY LIGHTS AND FLAGS) ON THE TAXIWAYS AND COMPLY WITH ADVISOR CIRCULAR 150/5370-2, LATEST EDITION. CONTRACTOR SHALL NIGHT CHECK BARRICADES DAILY FOR PROPER OPERATION.
- WILL BE PERMITTED UNLESS PROPERLY MARKED. OTHER TRENCHES SHALL BE MAINTAINED SAFE, I.E., BARRICADED OR COVERED WITH STEEL PLATES IN ALL OTHER AREAS
- 10. OPEN TRENCHES, EXCAVATIONS, AND STOCKPILED MATERIALS AT THE CONSTRUCTION SITE SHOULD BE PROMINENTLY MARKED WITH ORANGE FLAGS AND LIGHTED WITH FLASHING RED LIGHTS DURING HOURS OF RESTRICTED VISIBILITY AND/OR DARKNESS
- 11. NO CONSTRUCTION EQUIPMENT GREATER THAN 25' TALL WILL BE PERMITTED ON THE AIRPORT. HOWEVER OTHER EQUIPMENT TALLER THAN 25' MAY BE PERMITTED WITH THE APPROVAL OF THE AIRPORT MANAGER AND AIRSPACE APPROVAL BY THE FAA
- 12 NO OPEN FLAME WELDING OR TORCH CUTTING OPERATION IS PERMITTED UNLESS ADEQUATE FIRE AND SAFETY PRECAUTIONS ARE PROVIDED AND HAVE BEEN APPROVED BY THE AIRPORT MANAGER NO FLARE POTS ARE ALLOWED ON THE PROJECT
- 13. SOIL DEBRIS, AND LOOSE MATERIAL DROPPED OR TRUCKED ONTO AIRPORT ROADS. TAXIWAYS AND SOD SURFACES, OR WHICH CAN BE BLOWN ONTO SUCH SURFACES, SHALL BE IMMEDIATELY SWEPT, PICKED UP AND REMOVED, OR PLACED INTO CLOSED CONTAINERS. ANY DAMAGE TO AIRPORT PROPERTY SHALL BE REPAIRED IMMEDIATELY AT NO COST TO THE OWNER
- 14. EACH CONTRACTOR SHALL BE RESPONSIBLE FOR LOCATING AND MAINTAINING AIRPORT LIGHTING AND NAVIGATIONAL ELECTRICAL SYSTEMS DURING CONSTRUCTION. A CONTACT PERSON AND TELEPHONE NUMBER FOR 24 HOUR EMERGENCY IMMEDIATE REPAIR SHALL BE SUBMITTED TO THE AIRPORT MANAGER AND RESIDENT ENGINEER/TECHNICIAN. HAUL ROUTES CROSSING PAVEMENT, DRAINAGE, MISCELLANEOUS. STRUCTURES AND/OR AIRFIELD CABLES SHALL BE PROTECTED FROM DAMAGE
- CLEAR AT ALL TIMES
- 16. CONTRACTOR SHALL PLACE, SECURE, AND MAINTAIN LIGHTED BARRICADES AND CLOSURE CROSSES WHEN A RUNWAY/TAXIWAY/APRON IS CLOSED OR AS REQUIRED BY THE PLANS AND DESIGNATED BY THE RESIDENT ENGINEER/TECHNICIAN
- ISIBILITY AS REQUIRED
- 18. THE CONTRACTOR SHALL PERIODICALLY PERFORM ONSITE INSPECTIONS THROUGHOUT THE DURATION OF THE PROJECT WITH THE IMMEDIATE REMEDY OF ANY DIFFERENCES, WHETHER CAUSED BY NEGLIGENCE, OVERSIGHT, OR PROJECT SCOPI CHANGE
- 19. CONTRACTOR SHALL MOVE MAINTENANCE OF TRAFFIC COMPONENTS AT THE WRITTEN DIRECTION OF THE RESIDENT ENGINEER/TECHNICIAN AT NO ADDITIONAL COST.
- 20. CONTRACTOR SHALL NOT REMOVE THE BARRICADES WITHOUT THE APPROVAL BY THE RESIDENT ENGINEER/TECHNICIAN
- 21. CONTRACTOR SHALL MAINTAIN FLASHERS, SIGNS AND/OR BARRICADES AS REQUIRED BY THE PLANS, CITY OR COUNTY REGULATIONS OR CONTRACTOR ACTIVITIES. CONTRACTOR SHALL OBTAIN ANY AND ALL REQUIRED LOCAL PERMITS UNLESS SPECIFIED OTHERWISE
- NECESSARY TO CONTROL DUST
- 23. NO CONSTRUCTION VEHICLES SHALL BE DRIVEN ACROSS ANY ACTIVE RUNWAY, INCLUDING TURF RUNWAYS. CONSTRUCTION EQUIPMENT OR CONSTRUCTION ACTIVITY WILL NOT BE PERMITTED WITHIN 250' OF ANY ACTIVE RUNWAY CENTERLINE OR WITHIN 62' OF ANY OTHER ACTIVE AIRPORT TAXIWAY OR APRON. HOWEVER, CONSTRUCTION MAY BE PERMITTED IN THESE AREAS IF THE CONTRACTOR HAS GAINED APPROVAL FROM THE AIRPORT MANAGER AT LEAST 7 DAYS IN ADVANCE OF THE SCHEDULED CONSTRUCTION PERIOD AND THE OPERATIONAL AREA IS CLOSED TO TRAFFIC AND PROPER NOTAMS ARE ISSUED BY THE AIRPORT MANAGER TO THE APPROPRIATE FLIGHT SERVICE STATION
- 24. UNLESS SPECIFIED OTHERWISE, COST FOR THE ABOVE IS TO BE CONSIDERED INCIDENTAL TO THE PROJECT, SEPARATE PAYMENT SHALL NOT BE MADE.

ALL PROVISIONS OF THE LATEST EDITION OF FAA ADVISORY CIRCULAR AC 150/5370-2 (CURRENT EDITION), "OPERATIONAL

3. THE CONTRACTORS SHALL MINIMIZE DISRUPTION OF STANDARD OPERATING PROCEDURES FOR AERONAUTICAL ACTIVITY

4. NO UNAUTHORIZED PERSONNEL SHALL ENTER ANY AREA OF THE AIRPORT THAT COULD POTENTIALLY BE HAZARDOUS. THE

5. CONTRACTOR EQUIPMENT, VEHICLES, AND PROJECT MATERIALS SHALL BE STORED IN THE EQUIPMENT PARKING/STAGING

6. ALL CONSTRUCTION EQUIPMENT OPERATING IN THE PRESCRIBED CONSTRUCTION AREA IS REQUIRED TO DISPLAY A

NO CONSTRUCTION MATERIAL STOCKPILES SHALL BE LOCATED WITHIN 250' OF ANY ACTIVE RUNWAY, WITHIN 62' OF ANY

CLOSED AIRFIELD PHASING AREAS, OPEN TRENCHES, AND STOCKPILED MATERIALS AT THE CONSTRUCTION SITE SHALL BE

9. NO OPEN TRENCHES WITHIN 250' OF AN ACTIVE RUNWAY CENTERLINE OR WITHIN 62' OF ANY AIRPORT OPERATIONS AREA

15. ALL AIRCRAFT AND AIRPORT OPERATIONS HAVE THE RIGHT-OF-WAY. CONTRACTOR TO YIELD TO VEHICLES AND REMAIN

17. CONTRACTOR SHALL MARK HAZARDOUS AREA WITH STEADY-BURNING OR FLASHING RED LIGHTS DURING PERIODS OF LOW

22. THE CONTRACTOR SHALL UTILIZE WATER AND/OR CHEMICALS APPROVED BY THE RESIDENT ENGINEER/TECHNICIAN AS





Hanson Professional Services Inc. 1525 S. 6th Street Springfield, IL 62703 phone: 217-788-2450 fax: 217-788-2503

Offices Nationwide www.hanson-inc.com

Illinois Licensed Professional Service Corporation #184-001084

Vandalia Park District 900 North Locust Street Vandalia, Illinois 62471



AIRFIELD PAVEMENT MAINTENANCE

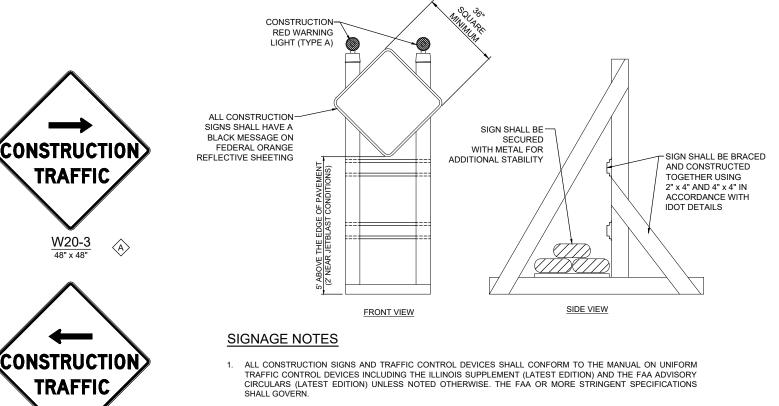
IDA No: VLA-4967 SBG No. 3-17-SBGP-TBD

		ı —		
NO.	DATE	DES	CRIPT	ION
NO.	DATE	DES	DWN	REV
ISSUE:	JANUAF	RY 10,	2025	

PROJECT NO: 22A0108D CAD FILE: C-501-SFY.DWG DESIGN BY: JRH 10/28/2024 DRAWN BY: AJC 11/08/2024 REVIEWED BY: BSS 12/06/2024

SHEET TITLE

CONSTRUCTION SAFETY DETAILS AND NOTES - SHEET 1



W20-3

48" x 48"

CONSTRUCTION SIGNS

NOT TO SCALE

B

- 2. UNLESS OTHERWISE SPECIFIED, CONSTRUCTION SIGNS SHALL BE MOUNTED ON PORTABLE OR NON-PORTABLE SUPPORTS. A PORTABLE SUPPORT IS DEFINED AS A TYPICAL SIGN STANDARD AS SHOWN ON THIS SHEET, OR A SMALL LIGHT WEIGHT TRAILER. A NON-PORTABLE SUPPORT IS DEFINED AS DRIVEN METAL OR WOOD POST. ALL SIGNS, REGARDLESS OF THE TYPE OF SUPPORTS USED, SHALL BE MOUNTED SUCH THAT THE MESSAGE ON THE SIGN IS LEVEL IN THE HORIZONTAL PLANE AFTER PLACEMENT. THE COST OF CONSTRUCTION WARNING LIGHTS SHALL BE INCLUDED IN THE COST OF THE CONSTRUCTION SIGNS.
- 3. CONSTRUCTION RED WARNING LIGHT: THESE ARE PORTABLE, LENS DIRECTED, ENCLOSED LIGHTS. THE COLOR OF THE LIGHT EMITTED SHALL BE RED. THEY ARE TO BE USED IN A LOW INTENSITY FLASHING MODE (TYPE A).
- 4. THE LIGHTING SHALL BE MAINTAINED IN OPERATION DURING THE HOURS OF DARKNESS BETWEEN 1/2 HOUR AFTER SUNSET AND 1/2 HOUR BEFORE SUNRISE AND WHEN CONDITIONS EXIST WHICH TEND TO OBSCURE VISION.
- 5. COST FOR PROVIDING, PLACING, MAINTAINING, AND REMOVING SIGNS SHALL BE INCLUDED IN ITEM AR150530 TRAFFIC MAINTENANCE.




Engineering | Planning | Allied Service

Hanson Professional Services Inc. 1525 S. 6th Street Springfield, IL 62703 phone: 217-788-2450 fax: 217-788-2503

Offices Nationwide www.hanson-inc.com

Illinois Licensed Professional Service Corporation #184-001084

Vandalia Park District 900 North Locust Street Vandalia, Illinois 62471



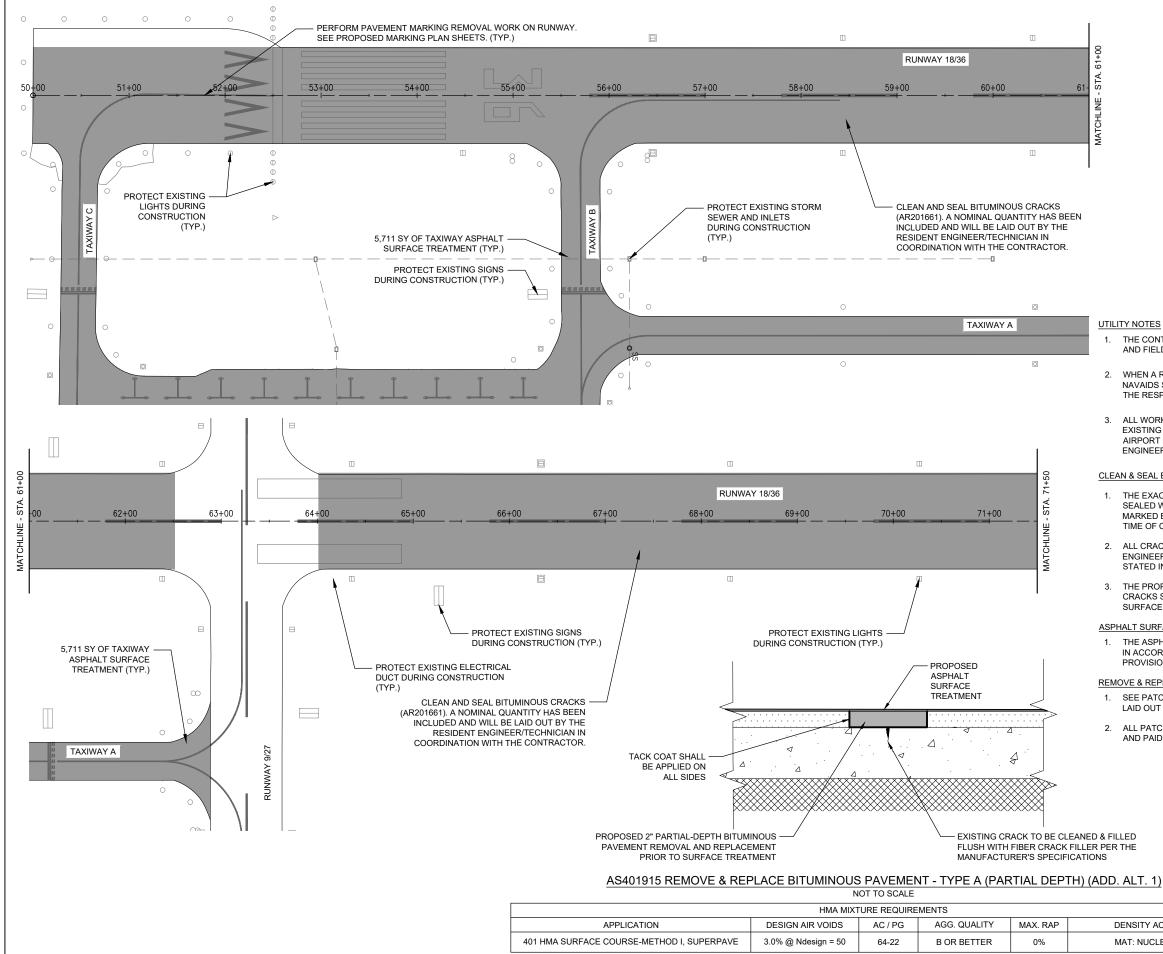
AIRFIELD PAVEMENT MAINTENANCE

IDA No: VLA-4967 SBG No. 3-17-SBGP-TBD

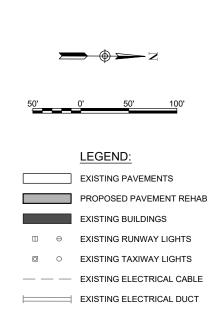
Γ					
ſ					
ſ					
ſ					
ſ	NO.	DATE	DES	CRIPT	ION
	NO.	DATE	DES	DWN	REV
I	SSUE:	JANUAF	RY 10,	2025	
F	PROJEC	CT NO: 2	2A010	8D	
C	CAD FIL	E: C-501-S	FY.DWG		
C	DESIGN	BY: JR	H 10/2	28/202	4
C	DRAWN BY: AJC 11/08/2024				
F	REVIEW	ED BY:	BSS	12/06/2	2024

SHEET TITLE

CONSTRUCTION SAFETY DETAILS AND NOTES - SHEET 2



NOTE: AN APPROVED HIGHWAY MIX DESIGN MAY BE MODIFIED TO MEET CRITERIA AS APPROVED BY THE ENGINEER.



THE CONTRACTOR SHALL EXAMINE THE SITE TO CONFIRM AND FIELD VERIFY EXISTING SITE CONDITIONS.

WHEN A RUNWAY IS CLOSED THE RESPECTIVE LIGHTING AND NAVAIDS SHALL BE SHUT OFF. WHEN A TAXIWAY IS CLOSED THE RESPECTIVE LIGHTING SYSTEM SHALL BE SHUT OFF.

3. ALL WORK, POWER OUTAGES, AND/OR SHUT DOWN OF EXISTING SYSTEMS SHALL BE COORDINATED WITH THE AIRPORT MANAGER/DIRECTOR AND RESIDENT ENGINEER/TECHNICIAN.

CLEAN & SEAL BITUMINOUS CRACKS NOTES

1. THE EXACT AMOUNT OF CRACKS TO BE CLEANED AND SEALED WILL BE THE NUMBER OF LINEAR FEET OF CRACKS MARKED BY THE RESIDENT ENGINEER/TECHNICIAN AT THE TIME OF CONSTRUCTION.

2. ALL CRACKS DESIGNATED BY THE RESIDENT ENGINEER/TECHNICIAN FOR REPAIR WILL BE COMPLETED AS STATED IN THE SPECIAL PROVISIONS.

3. THE PROPOSED CLEANING AND SEALING OF THE IDENTIFIED CRACKS SHALL BE PERFORMED PRIOR TO THE ASPHALT SURFACE TREATMENT

ASPHALT SURFACE TREATMENT

1. THE ASPHALT SURFACE TREATMENT SHALL BE COMPLETED IN ACCORDANCE WITH ITEM 631 OF THE SPECIAL PROVISIONS.

REMOVE & REPLACE BITUMINOUS PAVEMENT (ADD. ALT. 1)

SEE PATCHING DETAIL. PATCHING WILL BE CONFIRMED AND LAID OUT BY THE RESIDENT ENGINEER/TECHNICIAN.

2. ALL PATCHES ARE PARTIAL DEPTH AND WILL BE MEASURED AND PAID FOR BY AS401915.

-)	I		

DENSITY ACCEPTANCE MAT: NUCLEAR GAUGE



Hanson Professional Services Inc. 1525 S. 6th Street Springfield, IL 62703 phone: 217-788-2450 fax: 217-788-2503

Offices Nationwide www.hanson-inc.com

Illinois Licensed Professional Service Corporation #184-001084

Vandalia Park District 900 North Locust Street Vandalia, Illinois 62471



SIGNED: 1/10/2025 EXPIRES: 11/30/2025

AIRFIELD PAVEMENT MAINTENANCE

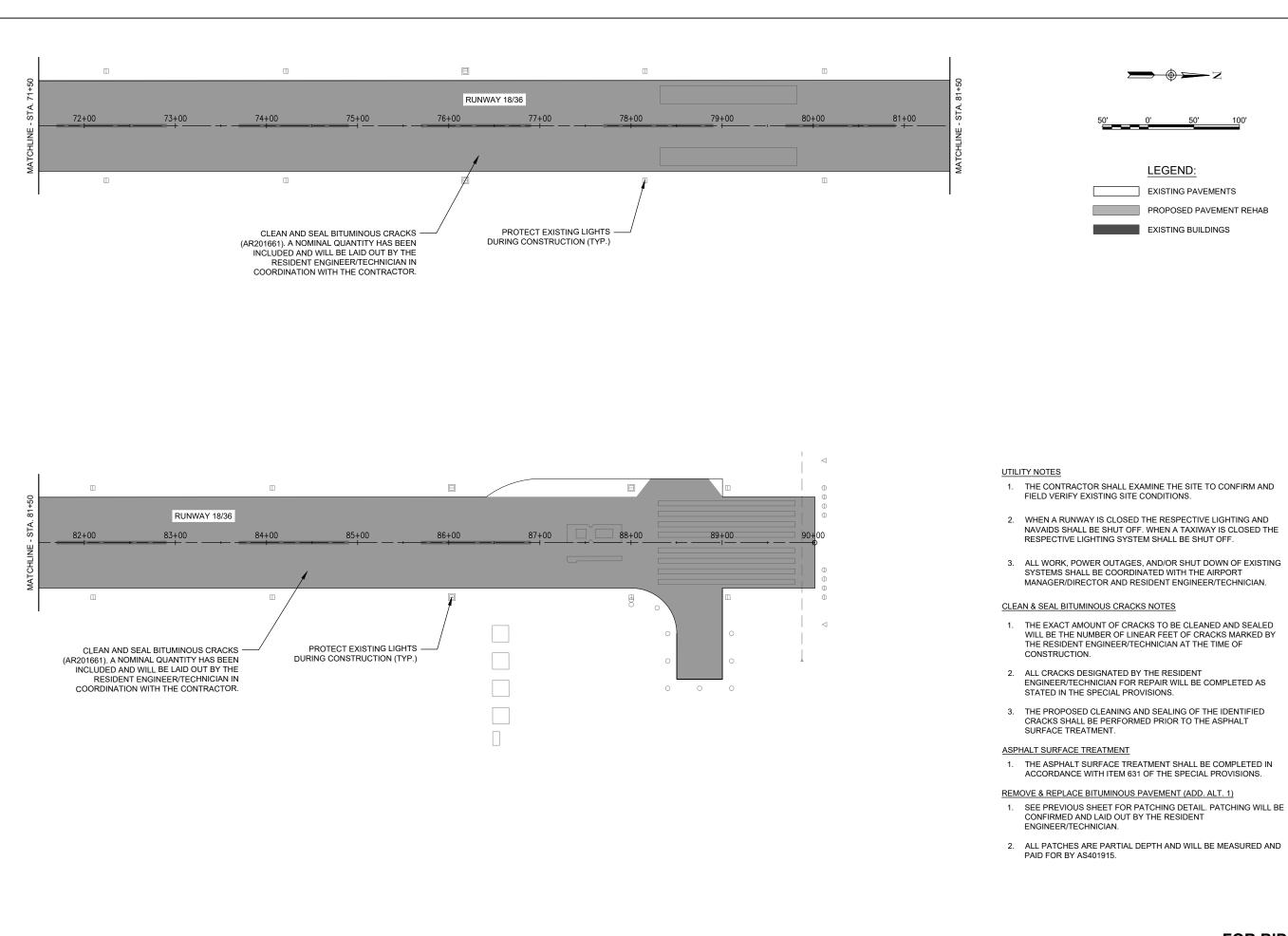
IDA No: VLA-4967 SBG No. 3-17-SBGP-TBD

NO.	D. DATE DESCRIPTION			ION		
NO.	DATE	DES	DWN	REV		
ISSUE:	ISSUE: JANUARY 10, 2025					
PROJECT NO: 22A0108D						
CAD FILE: C-121-CON.DWG						
DESIGN BY: JRH 10/28/2024						

DRAWN BY: AJC 11/08/2024 REVIEWED BY: BSS 12/06/2024

SHEET TITLE

PROPOSED CONSTRUCTION PLAN - SHEET 1






Engineering | Planning | Allied Serv

Hanson Professional Services Inc. 1525 S. 6th Street Springfield, IL 62703 phone: 217-788-2450 fax: 217-788-2503

Offices Nationwide www.hanson-inc.com

Illinois Licensed Professional Service Corporation #184-001084

Vandalia Park District 900 North Locust Street Vandalia, Illinois 62471



AIRFIELD PAVEMENT MAINTENANCE

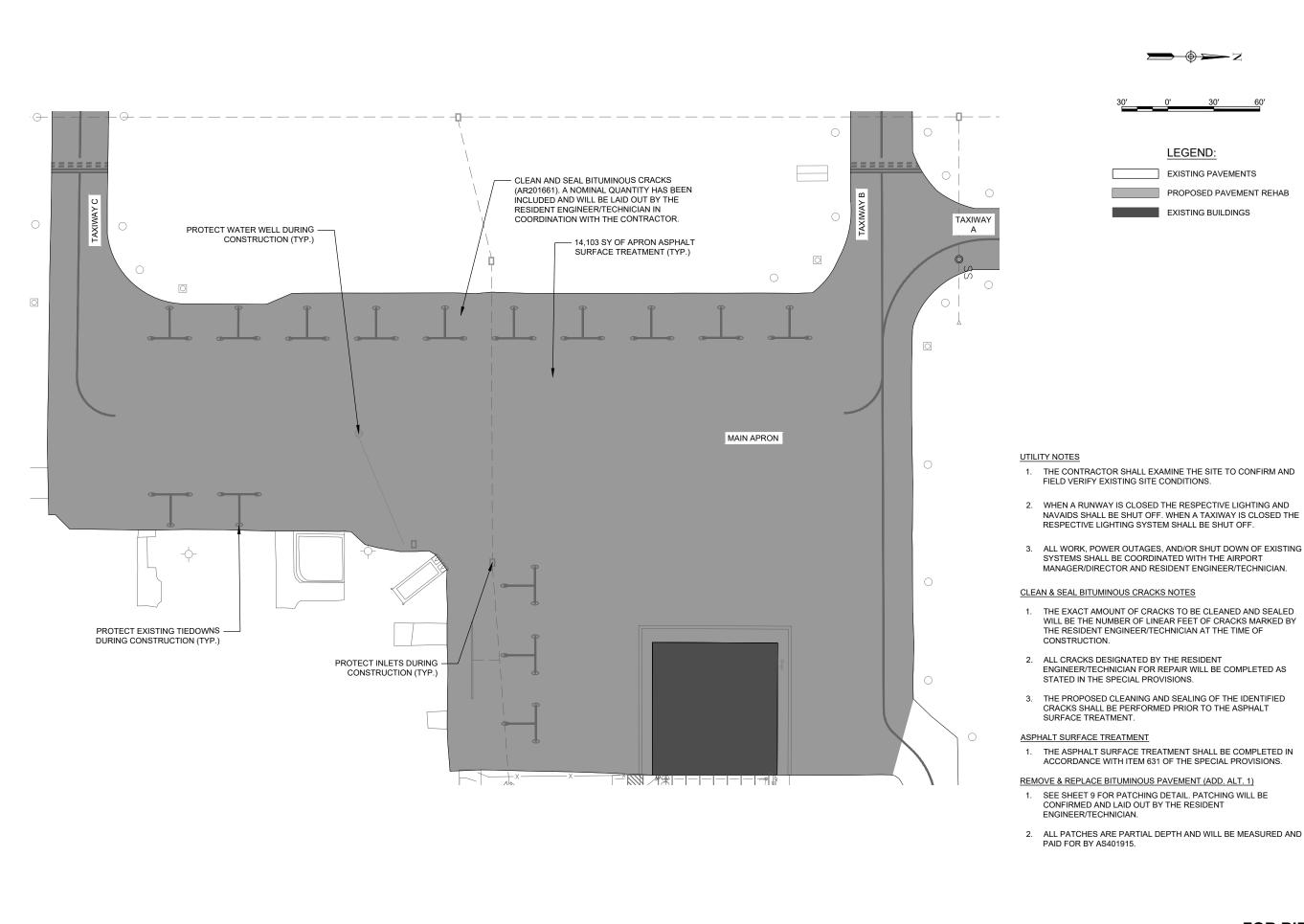
IDA No: VLA-4967 SBG No. 3-17-SBGP-TBD

NO.	DATE DESCRIPTION			ION	
NO.	DAIL	DES	DWN	REV	
ISSUE: JANUARY 10, 2025					
PROJECT NO: 22A0108D					
CAD FILE: C-121-CON.DWG					
DESIGN BY: JRH 10/28/2024					

DESIGN BY: JRH 10/28/2024 DRAWN BY: AJC 11/08/2024 REVIEWED BY: BSS 12/06/2024

SHEET TITLE

PROPOSED CONSTRUCTION PLAN - SHEET 2






Engineering | Planning | Allied Serv

Hanson Professional Services Inc. 1525 S. 6th Street Springfield, IL 62703 phone: 217-788-2450 fax: 217-788-2503

Offices Nationwide www.hanson-inc.com

Illinois Licensed Professional Service Corporation #184-001084

Vandalia Park District 900 North Locust Street Vandalia, Illinois 62471



AIRFIELD PAVEMENT MAINTENANCE

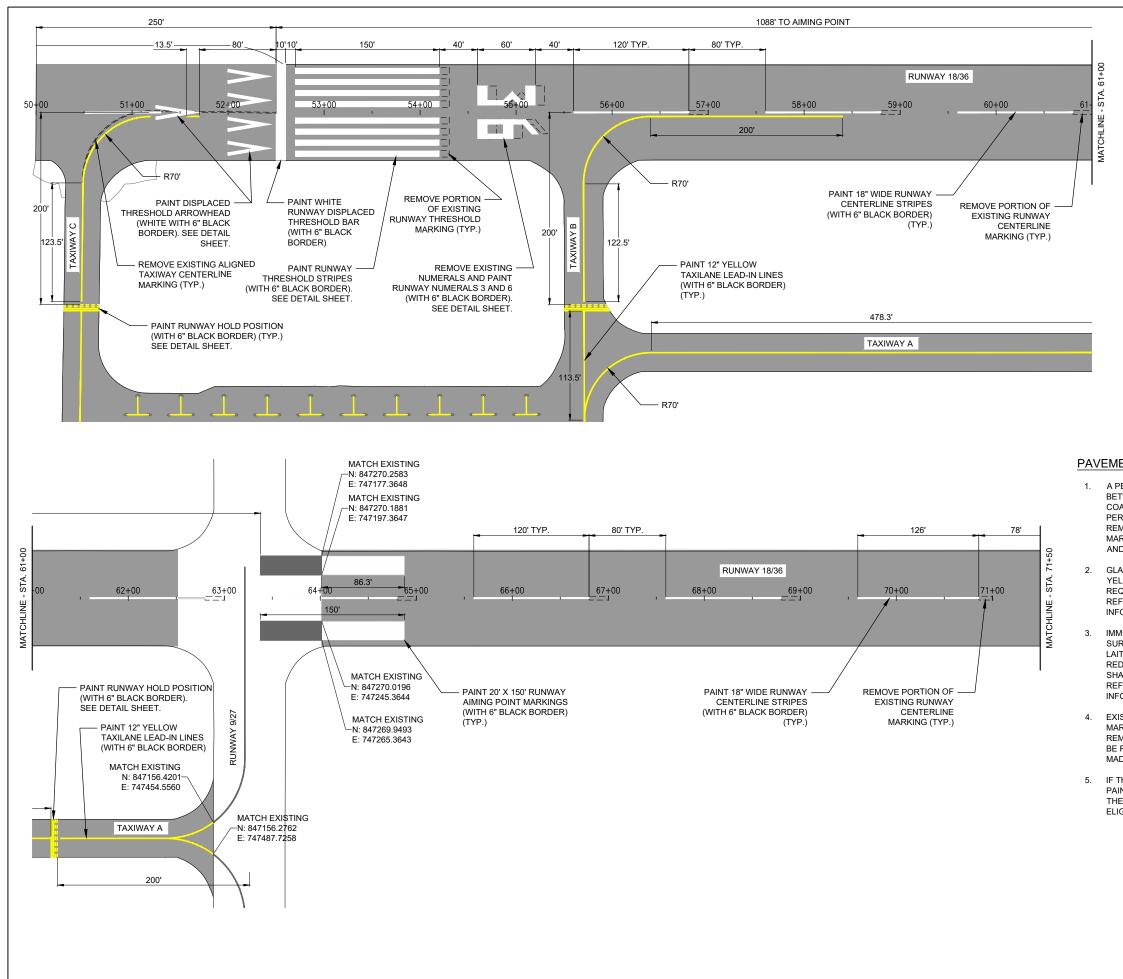
IDA No: VLA-4967 SBG No. 3-17-SBGP-TBD

NO.	NO. DATE DESCRIPTION				
NO.	DAIL	DES	DWN	REV	
ISSUE: JANUARY 10, 2025					
PROJECT NO: 22A0108D					
CAD FILE: C-121-CON.DWG					
DESIGN BY: JRH 10/28/2024					
DDAMAN DV(A 10 44/00/0004					

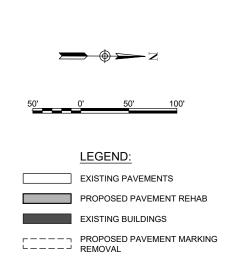
DRAWN BY: AJC 11/08/2024 REVIEWED BY: BSS 12/06/2024

SHEET TITLE

PROPOSED CONSTRUCTION PLAN - SHEET 3



10:55 AM SCHUB01446 ^^108D\CAD\AIRPORT\SHEET\C-151-MF



PAVEMENT MARKING NOTES

A PERIOD OF 30 CALENDAR DAYS (MINIMUM) SHALL ELAPSE BETWEEN THE FINAL PLACEMENT OF THE BITUMINOUS SEAL COAT APPLICATION (IF AWARDED) AND THE PLACEMENT OF PERMANENT PAVEMENT MARKINGS. IF THERE ARE NO REMAINING WORK ITEMS BESIDES THE PERMANENT PAVEMENT MARKINGS, THE OVERALL CONTRACT TIME WILL BE SUSPENDED AND WILL RESUME FOR THE MARKING WORK.

GLASS BEADS SHALL BE REQUIRED FOR ALL WHITE AND YELLOW PERMANENT PAINT MARKINGS. GLASS BEADS ARE NOT REQUIRED FOR TEMPORARY MARKINGS OR BLACK PAINT. REFER TO SPECIFICATION ITEM 620 FOR ADDITIONAL INFORMATION.

IMMEDIATELY PRIOR TO THE APPLICATION OF PAINT, ALL SURFACES SHALL BE DRY AND FREE FROM DIRT, GREASE, OIL, LAITANCE, OR OTHER FOREIGN MATERIAL WHICH WOULD REDUCE THE BOND BETWEEN THE PAINT AND PAVEMENT. THIS SHALL INCLUDE PAINTED AREAS ON THE EXISTING PAVEMENTS. REFER TO SPECIFICATION P-620-3.3 FOR ADDITIONAL INFORMATION.

4. EXISTING PAVEMENT MARKINGS OUTSIDE THE LIMITS OF THE MARKINGS SHOWN ON THE MARKING PLAN WHICH ARE REMOVED OR WORN DUE TO CONSTRUCTION ACTIVITY SHALL BE REPAINTED. NO ADDITIONAL COMPENSATION SHALL BE MADE FOR THIS WORK.

5. IF THE CONTRACTOR ELECTS TO "BLOCK PAINT" THE BLACK PAINT AND THEN PAINT EITHER YELLOW OR WHITE PAINT OVER THE BLACK PAINT; ONLY THE VISIBLE 6" BLACK OUTLINE WILL BE ELIGIBLE FOR PAYMENT.




Engineering | Planning | Allied Se

Hanson Professional Services Inc. 1525 S. 6th Street Springfield, IL 62703 phone: 217-788-2450 fax: 217-788-2503

Offices Nationwide www.hanson-inc.com

Illinois Licensed Professional Service Corporation #184-001084

Vandalia Park District 900 North Locust Street Vandalia, Illinois 62471



AIRFIELD PAVEMENT MAINTENANCE

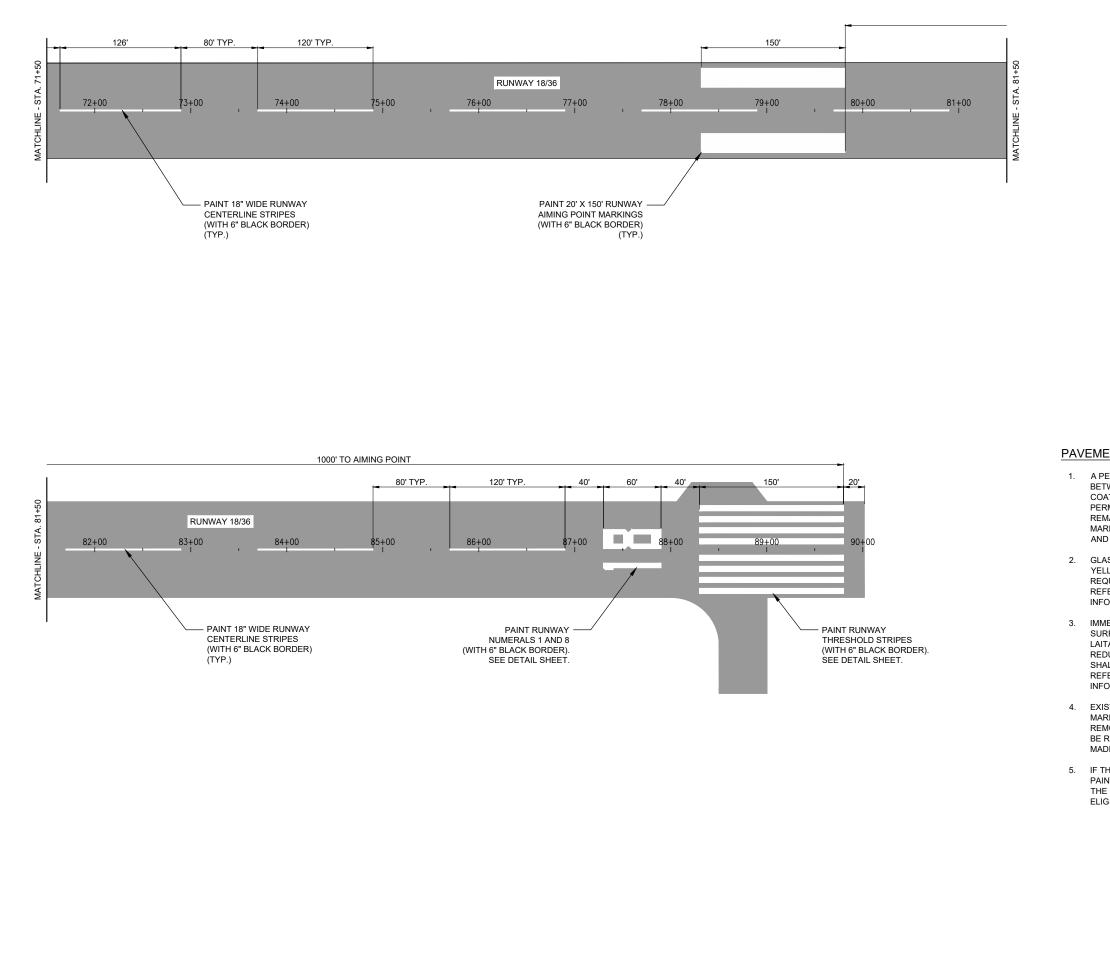
IDA No: VLA-4967 SBG No. 3-17-SBGP-TBD

NO.	DATE	DESCRIPTION		
NO.	DAIL	DES	DWN	REV
ISSUE: JANUARY 10, 2025				
PROJECT NO: 22A0108D				
CAD FILE: C-151-MRK.DWG				

DESIGN BY: JRH 10/28/2024 DRAWN BY: AJC 11/04/2024 REVIEWED BY: BSS 12/06/2024

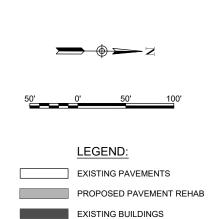
SHEET TITLE

PROPOSED MARKING PLAN - SHEET 1



2025 10:55 AM SCHUB01446 :s\22A0108D\CAD\AIRPORT\SHEET\C-151-MRK έč NAU

- INFORMATION.



PAVEMENT MARKING NOTES

1. A PERIOD OF 30 CALENDAR DAYS (MINIMUM) SHALL ELAPSE BETWEEN THE FINAL PLACEMENT OF THE BITUMINOUS SEAL COAT APPLICATION (IF AWARDED) AND THE PLACEMENT OF PERMANENT PAVEMENT MARKINGS. IF THERE ARE NO REMAINING WORK ITEMS BESIDES THE PERMANENT PAVEMENT MARKINGS, THE OVERALL CONTRACT TIME WILL BE SUSPENDED AND WILL RESUME FOR THE MARKING WORK.

2. GLASS BEADS SHALL BE REQUIRED FOR ALL WHITE AND YELLOW PERMANENT PAINT MARKINGS. GLASS BEADS ARE NOT REQUIRED FOR TEMPORARY MARKINGS OR BLACK PAINT. REFER TO SPECIFICATION ITEM 620 FOR ADDITIONAL INFORMATION.

3. IMMEDIATELY PRIOR TO THE APPLICATION OF PAINT, ALL SURFACES SHALL BE DRY AND FREE FROM DIRT, GREASE, OIL, LAITANCE, OR OTHER FOREIGN MATERIAL WHICH WOULD REDUCE THE BOND BETWEEN THE PAINT AND PAVEMENT. THIS SHALL INCLUDE PAINTED AREAS ON THE EXISTING PAVEMENTS. REFER TO SPECIFICATION P-620-3.3 FOR ADDITIONAL

4. EXISTING PAVEMENT MARKINGS OUTSIDE THE LIMITS OF THE MARKINGS SHOWN ON THE MARKING PLAN WHICH ARE REMOVED OR WORN DUE TO CONSTRUCTION ACTIVITY SHALL BE REPAINTED. NO ADDITIONAL COMPENSATION SHALL BE MADE FOR THIS WORK.

5. IF THE CONTRACTOR ELECTS TO "BLOCK PAINT" THE BLACK PAINT AND THEN PAINT EITHER YELLOW OR WHITE PAINT OVER THE BLACK PAINT; ONLY THE VISIBLE 6" BLACK OUTLINE WILL BE ELIGIBLE FOR PAYMENT.




Engineering | Planning | Allied Serv

Hanson Professional Services Inc. 1525 S. 6th Street Springfield, IL 62703 phone: 217-788-2450 fax: 217-788-2503

Offices Nationwide www.hanson-inc.com

Illinois Licensed Professional Service Corporation #184-001084

Vandalia Park District 900 North Locust Street Vandalia, Illinois 62471



AIRFIELD PAVEMENT MAINTENANCE

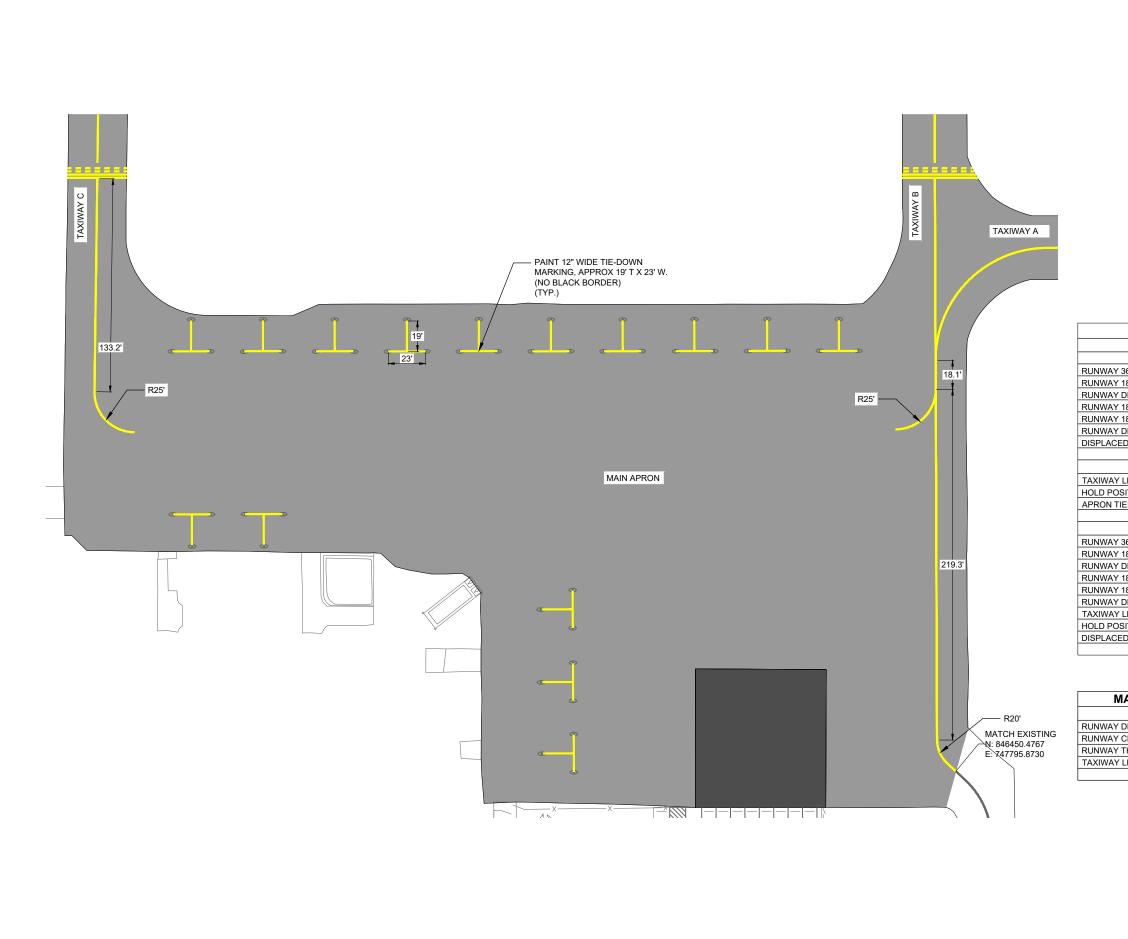
IDA No: VLA-4967 SBG No. 3-17-SBGP-TBD

NO.	DATE	DESCRIPTION		
NO.	DATE	DES	DWN	REV
ISSUE: JANUARY 10, 2025				
PROJECT NO: 22A0108D				
CAD FILE: C-151-MRK.DWG				

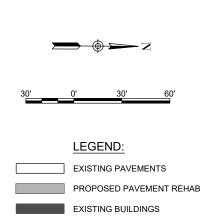
AD FILE DESIGN BY: JRH 10/28/2024 DRAWN BY: AJC 11/04/2024 REVIEWED BY: BSS 12/06/2024

SHEET TITLE

PROPOSED MARKING PLAN - SHEET 2



JAN 10, 2025 10:55 AM SCHUB01446 L\22JOBS\22A0108D\CAD\AIRPORT\SHEET\C-151-MRK



MARKING QUANTITIES							
WHITE MARKING							
DESCRIPTION	TOTAL AREA (S.F.)						
Y 36 THRESHOLD BAR	1000						
Y 18-36 THRESHOLD STRIPES	13800						
Y DESIGNATOR NUMERAL 18	1194						
Y 18-36 CENTERLINE STRIPES	2898						
Y 18-36 AIMING POINTS	12000						
Y DESIGNATOR NUMERAL 36	1346						
CED THRESHOLD ARROWS	1219						
TOTAL WHITE	33457						
YELLOW MARKING							
Y LEAD-IN LINES	2047						
OSITIONS	369						
TIEDOWNS	630						
TOTAL YELLOW	3046						
BLACK MARKING							
Y 36 THRESHOLD BAR	100						
Y 18-36 THRESHOLD STRIPES	2508						
Y DESIGNATOR NUMERAL 18	200						
Y 18-36 CENTERLINE STRIPES	1972						
Y 18-36 AIMING POINTS	684						
Y DESIGNATOR NUMERAL 36	216						
Y LEAD-IN LINES	2045						
OSITIONS	601						
CED THRESHOLD ARROWS	469						
TOTAL BLACK	8795						

MARKING REMOVAL QUANTITIES					
DESCRIPTION	TOTAL AREA (S.F.)				
Y DESIGNATOR NUMERAL 36	1562				
Y CENTERLINE STRIPES	625				
Y THRESHOLD STRIPES	559				
AY LEAD-IN LINES	484				
TOTAL	3230				



Engineering | Planning | Allied Services

Hanson Professional Services Inc. 1525 S. 6th Street Springfield, IL 62703 phone: 217-788-2450 fax: 217-788-2503

Offices Nationwide www.hanson-inc.com

Illinois Licensed Professional Service Corporation #184-001084

Vandalia Park District 900 North Locust Street Vandalia, Illinois 62471



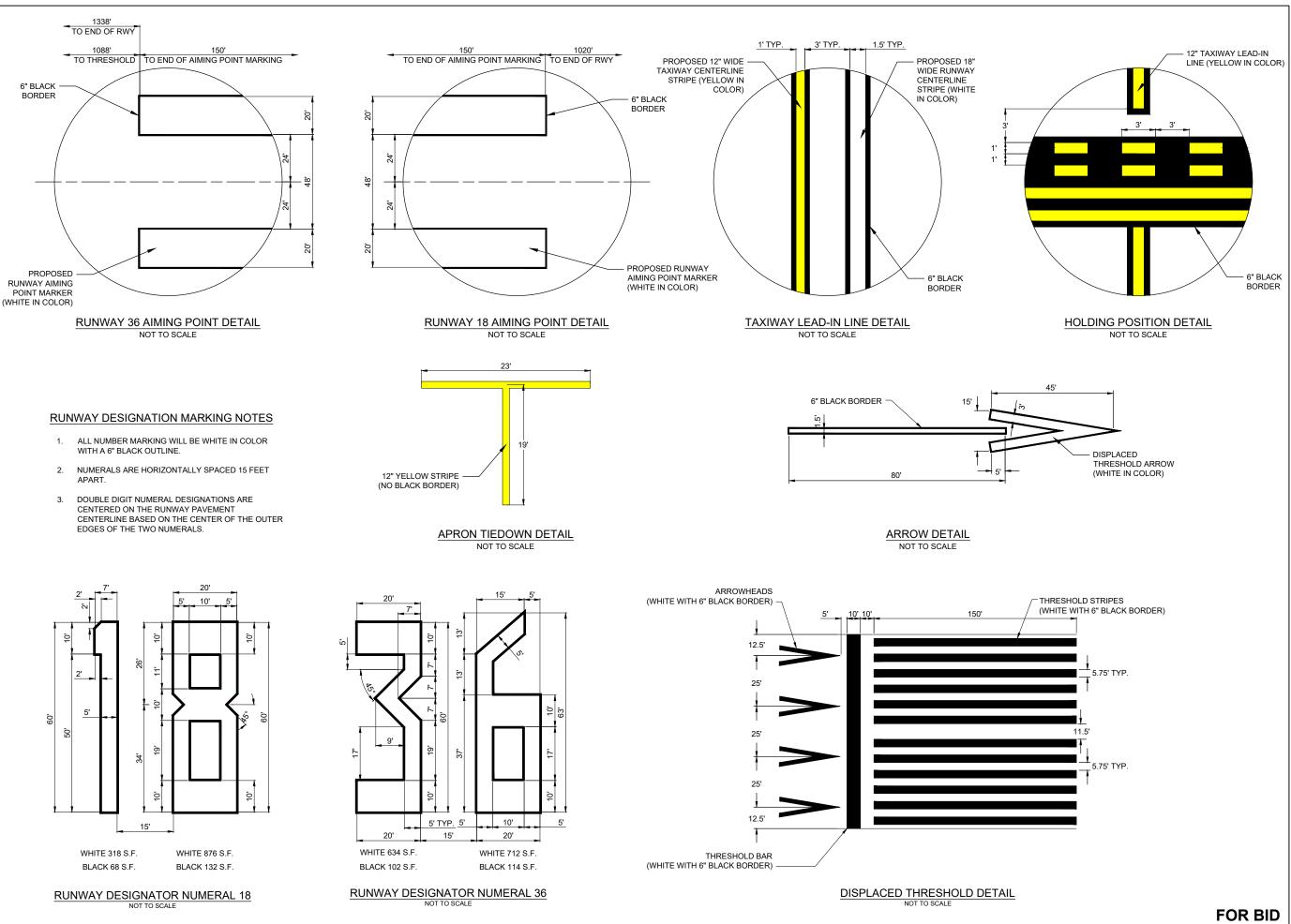
AIRFIELD PAVEMENT MAINTENANCE

IDA No: VLA-4967 SBG No. 3-17-SBGP-TBD

NO	DESCRIPTION				
NO.	DATE	DES	DWN	REV	
ISSUE: JANUARY 10, 2025					
PROJECT NO: 22A0108D					
CAD FILE: C-151-MRK.DWG					
DESIGN BY: JRH 10/28/2024					
DRAWN BY: AJC 11/04/2024					
REVIEWED BY: BSS 12/06/2024					

SHEET TITLE

PROPOSED MARKING PLAN - SHEET 3








Engineering | Planning | Allied Ser

Hanson Professional Services Inc. 1525 S. 6th Street Springfield, IL 62703 phone: 217-788-2450 fax: 217-788-2503

Offices Nationwide www.hanson-inc.com

Illinois Licensed Professional Service Corporation #184-001084

Vandalia Park District 900 North Locust Street Vandalia, Illinois 62471



SIGNED: 1/10/2025 EXPIRES: 11/30/2025

AIRFIELD PAVEMENT MAINTENANCE

IDA No: VLA-4967 SBG No. 3-17-SBGP-TBD



SHEET TITLE

PROPOSED MARKING DETAILS